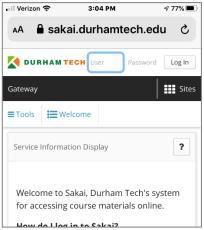
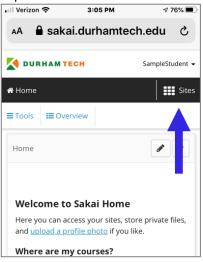
Sakai Help for Students: Uploading an Image on Your Phone to an Assignment in Sakai

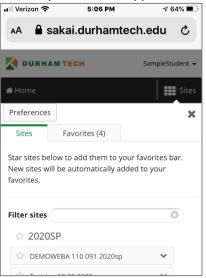
- 1. Use your phone to take a picture of the work you will be sharing with your instructor.
- 2. Open your phone's web browser and type in **sakai.durhamtech.edu** in the address bar. Log in to Sakai with your Durham Tech Username and password.



3. Tap Sites.



4. A list of your courses appears. Scroll down and tap the course you need.

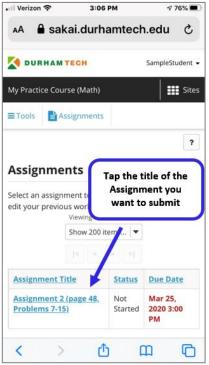


5. The course Overview page appears. Tap **Tools** and the course menu appears. Tap **Assignments**.

📲 Verizon 穼	3:06 PM	-17	6% 🔳
🗚 🔒 sakai.d	lurhamte	ch.edu	ç
M DURHAM TECH		SampleStu	udent 👻
My Practice Course (M	lath)	🖿	Sites
≡ Tools 🔁 Overvie	ew		
E Overview			
📢 Announcements			
🗍 Syllabus			
🔊 Lessons			
🖉 Gradebook Classi	c		
Assignments			
🖂 Email			
Email Archive	Û	ш	G

(If you do not see Assignments on the course menu, go to the place where your instructor usually posts the assignment link.)

6. The Assignments page appears. Tap the **title of assignment** you want to submit.



7. Scroll down and tap **Choose File**.

🖬 Verizon 🗢		3:06 PM	7 76%
	sakai.	durhamtec	h.edu
M DURHAN	TECH		SampleStudent
Word	s: 0, Char	acters (with H	TML): 0/1000000 🦼
Attachme	nts		
No attachr	nents ye	et	
Select a file from compute	Choose	File ro file	selected
Submit Pr	eview	Save Draft	t Cancel
Don't forge	t to save	or submit!	

Your phone will ask you to locate the file you want to use.
On an iPhone, select Photo Library. On an Android device, select Files.
(Note: Android devices may first ask if Chrome can use the camera, select No).

iPhone	Android	
III Verizon	3:11 @ @ © č • © UTE⊿ ≩71% ✔ DURHAM TECH Akin •	
SampleStudent -	B Source B J ∐ = = = 1= == >>	
Words: 0, Characters (with HTML): 0/1000000	Words: 0, Characters (with HTML): 0/1000000 a	
Attachments	No attachments yet	
No attachments yet	Select a file from computer No file chosen of	
Select a		
Take Photo or Video	—	
Photo Library 📃	Choose an action	
Browse	Camera Camera Files	
Cancel	Video	

9. Locate the image in your phone's library, and then tap to select it. A link to the file appears in the Attachments area in Sakai. **Make sure to tap Submit!**

II Verizon 🗢 3:5	0 PM	173% 🔳			
🗚 🔒 sakai.durl	hamtech.eo	du ở			
🚺 DURHAM TECH	Sam	pleStudent 👻			
Attachments					
DB026C8D-8018-4B50- B686- D821E2D6E7E2.png	(184 KB; Mar 18, 2020 3:08 pm)	<u>Remove</u>			
Select more files from computer					
Submit Preview Save Draft Cancel					
Don't forget to save or submit!					
Gateway Accessibility Info	rmation The Sa	kai Project			

10. A submission confirmation message appears. Your image has been successfully submitted in the assignment.

